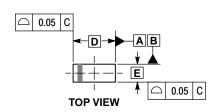
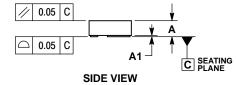
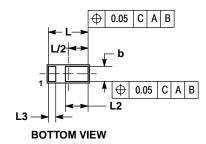


DSN2, 1.4x0.6, 0.75P CASE 152AD ISSUE C

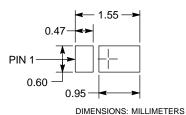
DATE 24 APR 2017







MOUNTING FOOTPRINT*



See Application Note AND8464/D for more mounting details

NOTES:

- DIMENSIONING AND TOLERANCING PER
 ASME Y14.5M. 1994.
- 2. CONTROLLING DIMENSION: MILLIMETERS.

	MILLIMETERS		
DIM	MIN	MAX	
Α	0.25	0.31	
A1		0.05	
b	0.45	0.55	
D	1.40 BSC		
E	0.60 BSC		
L	1.20	1.30	
L2	0.70	0.80	
L3	0.20	0.30	

GENERIC MARKING DIAGRAM1*

GENERIC MARKING DIAGRAM2*





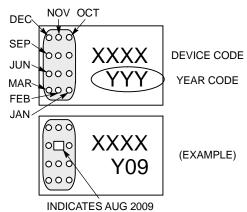
XXXX = Specific Device Code YYY = Year Code

XX = Specific Device Code

M = Date Code

*This information is generic. Please refer to device data sheet for actual part marking. Pb-Free indicator, "G", may or not be present. Some products may not follow the Generic Marking.

CATHODE BAND MONTH CODING



DOCUMENT NUMBER:	98AON40465E	Electronic versions are uncontrolled except who	
STATUS:	ON SEMICONDUCTOR STANDARD	accessed directly from the Document Repository. Prin versions are uncontrolled except when stamped	
NEW STANDARD:		"CONTROLLED COPY" in red.	
DESCRIPTION:	DSN2, 1.4X0.6, 0.75P	PAGE 1 OF	- 2

^{*}For additional information on our Pb-Free strategy and soldering details, please download the ON Semiconductor Soldering and Mounting Techniques Reference Manual, SOLDERRM/D.



DOCUMENT	NUMBER:
98AON40465	iΕ

PAGE 2 OF 2

ISSUE	REVISION	DATE
0	RELEASED FOR PRODUCTION. REQ. BY D. TRUHITTE.	17 JUN 2009
Α	ADDED PIN 1 DESIGNATOR TO SOLDER FOOTPRINT. REQ. BY E. ROMERO.	18 MAR 2010
В	CHANGED APPLICATION NOTE REFERENCE IN SOLDER FOOTPRINT NOTE TO AND8464/D. REQ. BY S. SHACKELL.	03 JAN 2011
С	ADDED SECONDARY MARKING DIAGRAM OPTION. REQ. BY M. AZNAM.	24 APR 2017

ON Semiconductor and are registered trademarks of Semiconductor Components Industries, LLC (SCILLC). SCILLC reserves the right to make changes without further notice to any products herein. SCILLC makes no warranty, representation or guarantee regarding the suitability of its products for any particular purpose, nor does SCILLC assume any liability arising out of the application or use of any product or circuit, and specifically disclaims any and all liability, including without limitation special, consequential or incidental damages. "Typical" parameters which may be provided in SCILLC data sheets and/or specifications can and do vary in different applications and actual performance may vary over time. All operating parameters, including "Typicals" must be validated for each customer application by customer's technical experts. SCILLC does not convey any license under its patent rights nor the rights of others. SCILLC products are not designed, intended, or authorized for use as components in systems intended for surgical implant into the body, Its patent rights nor the rights of others. SCILLC products are not designed, intended, or aumorized for use as components in systems intended to support or sustain life, or for any other applications intended to support or sustain life, or for any other application in which the failure of the SCILLC product could create a situation where personal injury or death may occur. Should Buyer purchase or use SCILLC products for any such unintended or unauthorized application, Buyer shall indemnify and hold SCILLC and its officers, employees, subsidiaries, affiliates, and distributors harmless against all claims, costs, damages, and expenses, and reasonable attorney fees arising out of, directly or indirectly, any claim of personal injury or death associated with such unintended or unauthorized use, even if such claim alleges that SCILLC was negligent regarding the design or manufacture of the part. SCILLC is an Equal Opportunity/Affirmative Action Employer. This literature is subject to all applicable copyright laws and is not for resale in any manner.

© Semiconductor Components Industries, LLC, 2017 Case Outline Number: April, 2017 - Rev. C 152AD