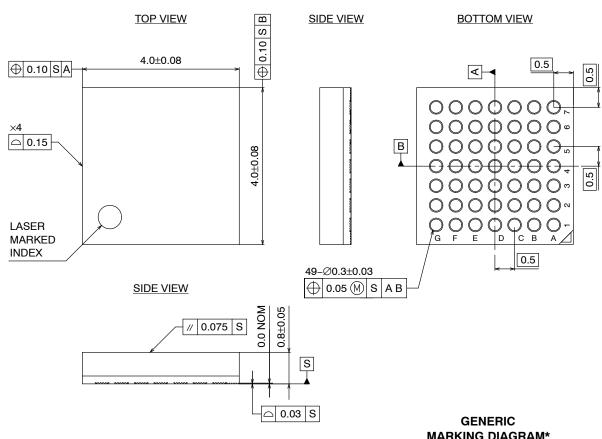
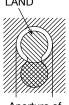


LFLGA49 4x4 / FLGA49 CASE 569AM **ISSUE A**

DATE 17 JAN 2014



NSMD Off set Via type



Aperture of Solder Resist

MARKING DIAGRAM*



XXXXX = Specific Device Code Y = Year M = MonthDDD = Additional Traceability Data

*This information is generic. Please refer to device data sheet for actual part marking. Pb-Free indicator, "G" or microdot " ■", may or may not be present.

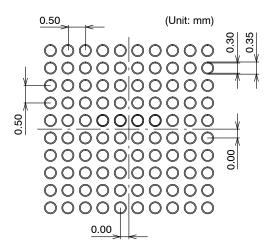
DOCUMENT NUMBER:	98AON80887E	Electronic versions are uncontrolle	•
STATUS:	ON SEMICONDUCTOR STANDARD	accessed directly from the Document versions are uncontrolled except	' '
NEW STANDARD:		"CONTROLLED COPY" in red.	
DESCRIPTION:	LFLGA49 4X4 / FLGA49		PAGE 1 OF 3

LFLGA49 4x4 / FLGA49 CASE 569AM

CASE 569AM ISSUE A

DATE 17 JAN 2014

SOLDERING FOOTPRINT*



NOTE: The measurements are not to guarantee but for reference only.

*For additional information on our Pb-Free strategy and soldering details, please download the ON Semiconductor Soldering and Mounting Techniques Reference Manual, SOLDERRM/D.

DOCUMENT NUMBER:	98AON80887E	Electronic versions are uncontrolle	' '
STATUS:	ON SEMICONDUCTOR STANDARD	accessed directly from the Document Repository. Printed versions are uncontrolled except when stamped "CONTROLLED COPY" in red.	
NEW STANDARD:			
DESCRIPTION:	LFLGA49 4X4 / FLGA49		PAGE 2 OF 3

DOCUMEN.	T NUMBER:
98AON8088	37E

PAGE 3 OF 3

ISSUE	REVISION	DATE		
0	RELEASED FOR PRODUCTION FROM SANYO ENACT # S-548 TO ON SEMICONDUCTOR. REQ. BY D. TRUHITTE.	31 MAY 2012		
Α	ADDED MARKING AND SOLDER FOOTPRINT INFORMATION. REQ. BY D. TRUHITTE.	17 JAN 2014		

ON Semiconductor and are registered trademarks of Semiconductor Components Industries, LLC (SCILLC). SCILLC owns the rights to a number of patents, trademarks, copyrights, trade secrets, and other intellectual property. A listing of SCILLC's product/patent coverage may be accessed at www.onsemi.com/site/pdf/Patent-Marking.pdf. SCILLC reserves the right to make changes without further notice to any products herein. SCILLC makes no warranty, representation or guarantee regarding the suitability of its products for any particular purpose, nor does SCILLC assume any liability arising out of the application or use of any product or circuit, and specifically disclaims any and all liability, including without limitation special, consequential or incidental damages. "Typical" parameters which may be provided in SCILLC data sheets and/or specifications can and do vary in different applications and actual performance may vary over time. All operating parameters, including "Typicals" must be validated for each customer application by customer's technical experts. SCILLC does not convey any license under its patent rights nor the rights of others. SCILLC products are not designed, intended, or authorized for use as components in systems intended for surgical implant into the body, or other applications intended to support or sustain life, or for any other application in which the failure of the SCILLC product could create a situation where personal injury or death may occur. Should Buyer purchase or use SCILLC products for any such unintended or unauthorized application, Buyer shall indemnify and hold SCILLC and its officers, employees, subsidiaries, affiliates, and distributors harmless against all claims, costs, damages, and expenses, and reasonable attorney fees arising out of, directly or indirectly, any claim of personal injury or death associated with such unintended or unauthorized use, even if such claim alleges that SCILLC was negligent regarding the design or manufacture of the part. SCILLC is an Equal Opportunit