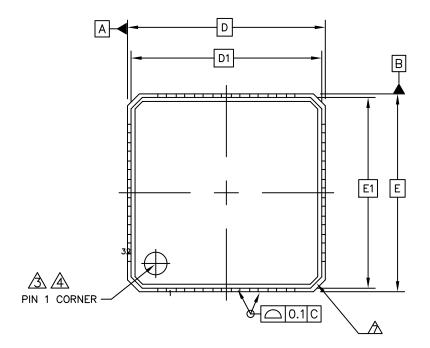
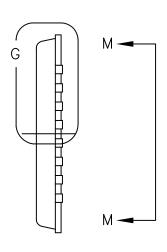
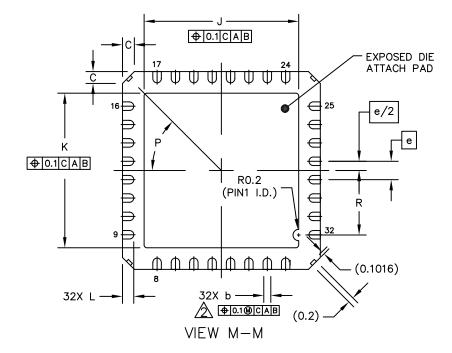


QFN32, 7x7 CASE 560AA ISSUE A

DATE 23 SEP 2015





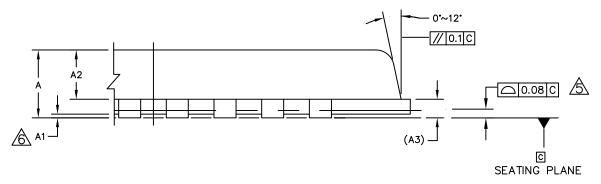


DOCUMENT NUMBER:	98AON30885E	Electronic versions are uncontrolle	Repository. Printed
STATUS:	ON SEMICONDUCTOR STANDARD	accessed directly from the Document versions are uncontrolled except	
REFERENCE:	ASE 98A0032PN001	"CONTROLLED COPY" in red.	
DESCRIPTION:	QFN32, 7X7		PAGE 1 OF 3



QFN32, 7x7 CASE 560AA ISSUE A

DATE 23 SEP 2015



DETAIL G VIEW ROTATED 90° CLOCKWISE

DIM	MIN NOM M	ИАХ		NOTES	
A	0.8 0	0.9	1. DIE THICKNESS ALLLOWABLE IS 0.305mm MAXIMUM		
A1	0 0.02 0	).05	(.012 INCHES MAXIMUM)		
A2	0.576 0.615 0.	.654	igta dimension applies to plated terminal and is measured		
A3	A3 0.203 REF.		BETWEEN 0.2 AND 0.25mm FROM TERMINAL TIP.		
Ь	0.25 0.3 0	).35	A THE PIN #1 IDENTIFIER MUST BE PLACED ON THE TOP SURFACE OF THE PACKAGE BY USING INDENTATION MARK		
C	0.24 0.42 0	0.6			
D	7 BSC		OR OTHER FEATURE OF PACKAGE BODY.		
D1	6.75 BSC		▲ EXACT SHAPE AND SIZE OF THIS FEATURE IS OPTIONAL.		
E	7 BSC				
E1	6.75 BSC		APPLIED FOR EXPOSED PAD AND TERMINALS. EXCLUDE EMBEDDING PART OF EXPOSED PAD FROM MEASURING.		
e	0.65 BSC				
J	5.37 5.47 5	5.57	🙆 APPLIED ONLY TO TERMINALS.		
K	5.37 5.47 5	5.57	$\triangle$ exact shape of each corner is optional.		
L	0.35 0.4 0	).45			
P	45° REF			DIMENSION AND	
R	2.185 2.	.385	UNIT	TOLERANCES	REFERENCE DOCUMENT
			ММ	ASME_Y14.5M	JEDEC-MO-220_REV.F

DOCUMENT NUMBER:	98AON30885E	Electronic versions are uncontrolle	Repository. Printed
STATUS:	ON SEMICONDUCTOR STANDARD	accessed directly from the Document versions are uncontrolled except	
REFERENCE:	ASE 98A0032PN001	"CONTROLLED COPY" in red.	
DESCRIPTION:	QFN32, 7X7		PAGE 2 OF 3



DOCUMENT NUMBER: 98AON30885E

PAGE 3 OF 3

ISSUE	REVISION	DATE			
0	RELEASED FOR PRODUCTION FROM POD #07–0666 TO ON SEMICONDUCTOR. REQ. BY B. BERGMAN.	19 JUN 2008			
A	CHANGED DESCRIPTION FROM NQFP TO QFN32, REMOVED –01 FROM CASE CODE NAME. REQ. BY B. BLAUER.	23 SEP 2015			

ON Semiconductor and with a registered trademarks of Semiconductor Components Industries, LLC (SCILLC). SCILLC reserves the right to make changes without further notice to any products herein. SCILLC makes no warranty, representation or guarantee regarding the suitability of its products for any particular purpose, nor does SCILLC assume any liability arising out of the application or use of any product or circuit, and specifically disclaims any and all liability, including without limitation special, consequential or incidental damages. "Typical" parameters which may be provided in SCILLC data sheets and/or specifications can and do vary in different applications and actual performance may vary over time. All operating parameters, including "Typicals" must be validated for each customer application by customer's technical experts. SCILLC does not convey any license under its patent rights nor the rights of others. SCILLC products are not designed, intended, or authorized for use as components in systems intended for surgical implant into the body, or other application in which the failure of the SCILLC product create a situation where personal injury or death may occur. Should Buyer purchase or use SCILLC products for any such unintended or unauthorized application, Buyer shall indemnify and hold SCILLC and its officers, employees, subsidiaries, and distributors harmless against all claims, costs, damages, and expenses, and reasonable attorney fees arising out of, directly or indirectly, any claim of personal injury or death associated with such unintended or unauthorized use, even if such claim alleges that SCILLC was negligent regarding the design or manufacture of the part. SCILLC is an Equal Opportunit/Affirmative Action Employer. This literature is subject to all applicable copyright laws and is not for resale in any manner.