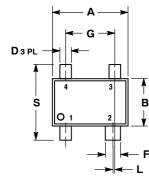
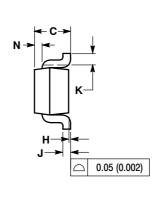




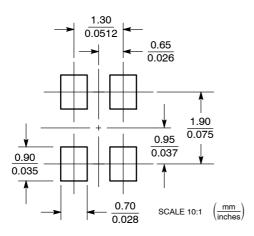
SCALE 4:1





SC-82AB CASE 419C-02 ISSUE F

SOLDERING FOOTPRINT*



*For additional information on our Pb–Free strategy and soldering details, please download the ON Semiconductor Soldering and Mounting Techniques Reference Manual, SOLDERRM/D.

DATE 22 JUN 2012

- NOTES: 1. DIMENSIONING AND TOLERANCING PER
- ANSI Y14.5M, 1982. 2. CONTROLLING DIMENSION: MILLIMETER.
- 3. 419C-01 OBSOLETE. NEW STANDARD IS 419C-02.
- DIMENSIONS A AND B DO NOT INCLUDE MOLD FLASH, PROTRUSIONS, OR GATE BURRS.

	MILLIMETERS		INCHES	
DIM	MIN	MAX	MIN	MAX
Α	1.80	2.20	0.071	0.087
В	1.15	1.35	0.045	0.053
С	0.80	1.10	0.031	0.043
D	0.20	0.40	0.008	0.016
F	0.30	0.50	0.012	0.020
G	1.10	1.50	0.043	0.059
Н	0.00	0.10	0.000	0.004
J	0.10	0.26	0.004	0.010
K	0.10		0.004	
L	0.05 BSC		0.002 BSC	
N	0.20 REF		0.008 REF	
S	1.80	2.40	0.07	0.09

GENERIC MARKING DIAGRAM*



XXX = Specific Device Code M = Month Code

= Pb-Free Package

*This information is generic. Please refer to device data sheet for actual part marking. Pb-Free indicator, "G" or microdot "•", may or may not be present.

DOCUMENT NUMBER:	98ARB18939C	Electronic versions are uncontrolled except when	
STATUS:	ON SEMICONDUCTOR STANDARD	accessed directly from the Document Repository. Printed versions are uncontrolled except when stamped	
NEW STANDARD:	"CONTROLLED COPY" in red.		
DESCRIPTION:	SC-82AB	PAGE 1 OF 2	





PAGE 2 OF 2

	1	
ISSUE	REVISION	DATE
С	ADDED NOTE 4, REQ. BY S. RIGGS.	26 JUN 2003
D	ADDED FOOTPRINT INFORMATION & UPDATED MARKING. REQ. BY B. LOFTS.	28 APR 2005
Е	CORRECTED DIMENSION IN SOLDERING FOOTPRINT. REQ. BY B. LOFTS.	25 JAN 2006
F	CORRECTED DIMENSION N LABELS ON END VIEW. REQ. BY B. MARQUIS.	22 JUN 2012

ON Semiconductor and are registered trademarks of Semiconductor Components Industries, LLC (SCILLC). SCILLC reserves the right to make changes without further notice to any products herein. SCILLC makes no warranty, representation or guarantee regarding the suitability of its products for any particular purpose, nor does SCILLC assume any liability arising out of the application or use of any product or circuit, and specifically disclaims any and all liability, including without limitation special, consequential or incidental damages. "Typical" parameters which may be provided in SCILLC data sheets and/or specifications can and do vary in different applications and actual performance may vary over time. All operating parameters, including "Typicals" must be validated for each customer application by customer's technical experts. SCILLC does not convey any license under its patent rights nor the rights of others. SCILLC products are not designed, intended, or authorized for use as components in systems intended for surgical implant into the body, or other application in which the failure of the SCILLC product could create a situation where personal injury or death may occur. Should Buyer purchase or use SCILLC products for any such unintended or unauthorized application, Buyer shall indemnify and hold SCILLC and its officers, employees, subsidiaries, affiliates, and distributors harmless against all claims, costs, damages, and expenses, and reasonable attorney fees arising out of, directly or indirectly, any claim of personal injury or death agolication and expenses and reasonable attorney fees arising out of manufacture of the part. SCILLC is an Equal Opportunity/Affirmative Action Employer. This literature is subject to all applicable copyright laws and is not for resale in any manner.