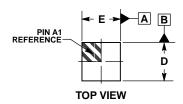
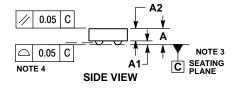
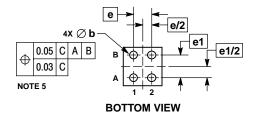


WLCSP4, 0.84x0.84 CASE 567KV ISSUE B

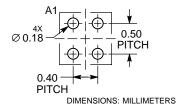
**DATE 30 MAY 2017** 







## **RECOMMENDED SOLDERING FOOTPRINT\***



\*For additional information on our Pb-Free strategy and soldering details, please download the ON Semiconductor Soldering and Mounting Techniques Reference Manual, SOLDERRM/D.

## NOTES:

- DIMENSIONING AND TOLERANCING PER ASME Y14.5M. 1994.
- 2. CONTROLLING DIMENSION: MILLIMETERS.
  3. DATUM C, THE SEATING PLANE, IS DEFINED BY THE SPHERICAL CROWNS OF THE CONTACT BALLS.
  4. COPLANARITY APPLIES TO SPHERICAL CROWNS OF THE COURTED BALLS.
- THE SOLDER BALLS.

  DIMENSION 6 IS MEASURED AT THE MAXIMUM CONTACT BALL DIAMETER PARALLEL TO DATUM C.

	MILLIMETERS		
DIM	MIN	MOM	MAX
Α			0.35
A1	0.08	0.10	0.12
A2	0.23 REF		
b	0.16	0.18	0.20
D	0.81	0.84	0.87
E	0.81	0.84	0.87
е	0.40 BSC		
e1	0.50 BSC		

## **GENERIC MARKING DIAGRAM\***



= Specific Device Code

Υ = Year

W = Work Week

\*This information is generic. Please refer to device data sheet for actual part marking. Pb-Free indicator, "G" or microdot " ", may or may not be present. Some products may not follow the Generic Marking.

DOCUMENT NUMBER:	98AON92524F	Electronic versions are uncontrolled except w	
STATUS:	ON SEMICONDUCTOR STANDARD	accessed directly from the Document Repository. Proversions are uncontrolled except when stamped	
NEW STANDARD:		"CONTROLLED COPY" in red.	
DESCRIPTION:	WLCSP4, 0.84X0.84	PAGE 1 O	)F 2



DOCUMENT	NUMBER:
98AON92524	\$F

PAGE 2 OF 2

ISSUE	REVISION	DATE
0	RELEASED FOR PRODUCTION. REQ. BY I. MARIANO.	30 OCT 2014
Α	CHANGED DIMENSIONS D AND E FROM 0.85 NOMINAL TO MAX, REMOVED DIMENSIONAL TOLERANCE BOXES FROM TOP VIEW, CHANGED PACKAGE DESCRIPTION DIMENSIONS TO 0.84X0.84. REQ. BY A. SARWARI.	19 NOV 2014
В	SWAPPED DIMENSIONS FOR e AND e1 IN BOTTOM VIEW AND SOLDER FOOT-PRINT. MODIFIED MIN & MAX VALUES FOR DIMENSIONS D & E. REQ. BY A. SARWARI.	30 MAY 2017

ON Semiconductor and are registered trademarks of Semiconductor Components Industries, LLC (SCILLC). SCILLC reserves the right to make changes without further notice to any products herein. SCILLC makes no warranty, representation or guarantee regarding the suitability of its products for any particular purpose, nor does SCILLC assume any liability arising out of the application or use of any product or circuit, and specifically disclaims any and all liability, including without limitation special, consequential or incidental damages. "Typical" parameters which may be provided in SCILLC data sheets and/or specifications can and do vary in different applications and actual performance may vary over time. All operating parameters, including "Typicals" must be validated for each customer application by customer's technical experts. SCILLC does not convey any license under its patent rights nor the rights of others. SCILLC products are not designed, intended, or authorized for use as components in systems intended for surgical implant into the body, or other applications intended to support or sustain life, or for any other application in which the failure of the SCILLC product could create a situation where personal injury or death may occur. Should Buyer purchase or use SCILLC products for any such unintended or unauthorized application, Buyer shall indemnify and hold SCILLC and its officers, employees, subsidiaries, affiliates, and distributors harmless against all claims, costs, damages, and expenses, and reasonable attorney fees arising out of, directly or indirectly, any claim of personal injury or death associated with such unintended or unauthorized use, even if such claim alleges that SCILLC was negligent regarding the design or manufacture of the part. SCILLC is an Equal Opportunity/Affirmative Action Employer. This literature is subject to all applicable copyright laws and is not for resale in any manner.